

JMIS Monthly Data Report.

Calendar Year 2021 and April 2021

The Illinois Juvenile Justice Commission (IJJC) is an advisory group responsible for administering federal juvenile justice grants, ensuring compliance with the Juvenile Justice and Delinquency Prevention Act, and advising the Governor and General Assembly on matters of juvenile justice. More information about IJJC is available at http://ijjc.illinois.gov.

The Center for Prevention Research and Development (CPRD) within the School of Social Work at the University of Illinois, Urbana-Champaign, created this report. CPRD seeks to support public policy in three ways: improving state and community capacity for prevention; improving prevention and educational practices through research and evaluation; and improving policies and decision making. More information about CPRD is available at <u>http://www.cprd.illinois.edu</u>



ILLINOIS CPRD | Center for Prevention Research & Development school of social work

Introduction to JMIS Monthly Data Report

This report provides a summary of juvenile detention admissions for April 2021, comparison data between April 2020 and April 2021, Length of Stay for calendar year 2021, Admissions by Age for calendar year 2021 and summaries on Presenting Offense.

Data Source

Juvenile detention data derived from the Juvenile Monitoring Information System (JMIS). JMIS is a webbased data platform, which gathers and disseminates data on the detention of youth in all juvenile detention facilities in Illinois. JMIS is a collaborative data system funded by the Illinois Juvenile Justice Commission with support from the Illinois Department of Human Services. JMIS is maintained by the Center for Prevention Research and Development, in the School of Social Work at the University of Illinois, Urbana-Champaign.

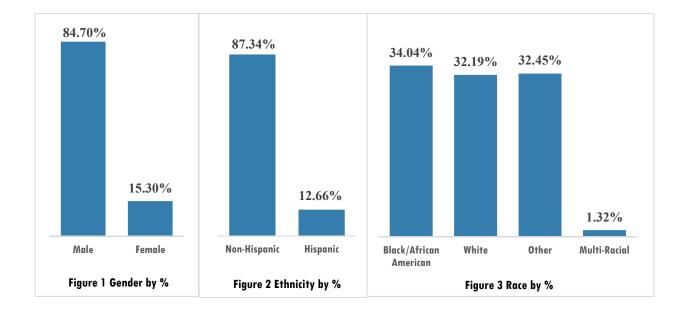
The Administrative Office of the Illinois Courts requires counties to report data on every admission of a youth to detention. Each detention center utilizes its own data collection system to process, track and monitor youth in their facility. Each detention center is responsible for getting their data into the JMIS system, either by uploading or hand entry, to populate JMIS with de-identified data for state and local analysis and planning. It is the responsibility of the detention centers to ensure that their data are accurate and complete in JMIS.

JMIS is a dynamic database constantly updated by the 16 juvenile detention centers in Illinois. Therefore, the data submission frequency of any given detention center may affect the data contained within this report. **The data for this report was pulled from the JMIS database on May 24, 2021**. When detention centers experience technical difficulties with either uploading or manually entering data into JMIS, a notation has been added to the resulting summaries that have been affected.

State of Illinois Summary

This section provides a brief analysis of juvenile detention admissions for the state of Illinois. For the reporting period of April 2021, there were 379 admissions reported. A further breakdown of the admissions for this month can be found in the following tables and figures.

Juvenile Detention Admissions in Illinois by April 2021 by Gender, Ethnicity and Race, # and %							
Table 1 Report M	onth Gender	Table 2 Report Mc	onth Ethnicity	Table 3 Report Month Race			
Female	58	Hispanic	48	Black/African American	129		
Male	321	Non-Hispanic	331	White	122		
				Other	123		
				Multi-Racial	5		



Illinois Juvenile Detention Center Summary

Detention Center by Average Daily Population

This summary provides a summary of Average Daily Population (ADP) and Admissions by juvenile detention center.

Table 4 Detention Center Average Daily Population (ADP) and Admissions.

	March	April	April	March 2021	April 2021	April 2020
Detention Center	2021 ADP	2021 ADP	2020 ADP	Admissions	Admissions	Admissions
Adams County Youth Home	7.6	9.5	7.6	5	7	0
Champaign County Youth Home	7.7	6.1	13.9	5	11	13
Cook County Juvenile Detention Center	187.3	172.8	167.8	146	130	100
Franklin County Juvenile Detention	13.4	14.5	19.1	27	22	17
Kane County Detention Center	31.9	32.0	30.0	39	36	11
Knox County Mary Davis Detention	14.1	13.6	22.0	16	16	12
Lake County Detention Center	11.2	9.6	11.8	7	12	14
LaSalle County Detention Center	7.4	6.7	0.8	4	7	1
Madison County Detention Center	18.5	20.5	21.3	10	7	7
McLean County Juvenile Detention Center	10.2	10.2	6.3	8	9	7
Peoria County Detention Center	11.5	15.8	22.2	24	43	21
Sangamon County Detention Center	6.2	5.1	9.7	8	7	14
St. Clair County Detention Center	14.0	9.2	22.9	19	14	20
Vermilion Juvenile Detention Center	10.0	11.7	18.6	15	13	12
Will County Juvenile Detention Center	16.1	19.3	22.9	16	29	11
Winnebago County Detention Center	14.0	14.7	15.2	21	16	31
State of Illinois Total	381.0	371.2	412.0	370.0	379.0	291.0

Detention Center Admissions by Age

This summary provides a breakdown of juvenile detention admissions by age for the calendar year 2021 by juvenile detention center.

Table 5										
2021 Detention Center Admissions by Age by Calendar Year 2021 (January 1, 2021 through December 31, 2021)										
	Age	Total								
Detention Center	10	11	12	13	14	15	16	17	>17	Admissions
Adams County Youth Home					3	6	9	8		26
Champaign County Youth Home				5	10	14	12	10	1	52
Cook County Juvenile Detention Center			2	15	48	87	143	229	27	551
Franklin County Juvenile Detention				6	8	14	31	33	6	98
Kane County Detention Center				5	10	34	44	53	18	164
Knox County Mary Davis Detention	1			7	15	16	17	24	3	83
Lake County Detention Center				2	8	10	8	11	3	42
LaSalle County Detention Center				1	6	8	4	2		21
Madison County Detention Center				2	2	13	8	13	3	41
McLean County Juvenile Detention Center				5	2	3	16	12	3	41

Peoria County Detention Center				8	20	30	27	31	4	120
Sangamon County Detention Center			2	1	1	6	8	11	1	30
St. Clair County Detention Center		1		2	6	11	24	27		71
Vermilion Juvenile Detention Center			1	1	6	9	19	12	1	49
Will County Juvenile Detention Center				2	7	12	26	21		68
Winnebago County Detention Center			5	3	5	10	26	30	7	86
State of Illinois Total	1	1	10	65	157	283	422	527	77	1543

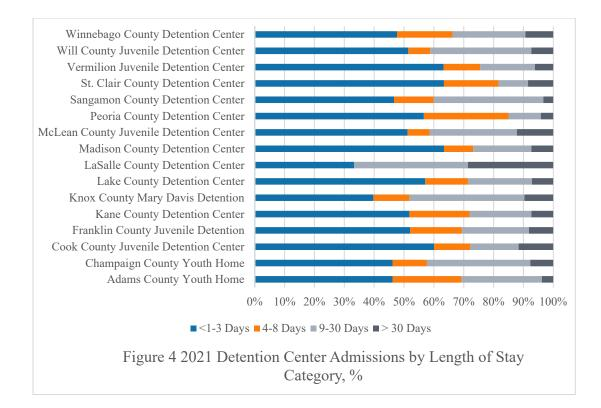
Detention Center by Length of Stay

This summary provides an analysis of a youth's Length of Stay (LOS) for calendar year 2021 by Detention Center. This is the complete time the youth is housed in a detention facility from admission. LOS is calculated based upon the admission and release dates and times for each admission. It is possible that the admission date occurred in calendar year 2020, prior to this reporting period, and the release date occurred in this reporting period.

Table 6	5
---------	---

2021 Detention Center Length of Stay Category by Days. (January 1, 2021 through December 31, 2021)

	<1-3	4-8	9-30	> 30	Total
Detention Center	Days	Days	Days	Days	Admissions
Adams County Youth Home	12	6	7	1	26
Champaign County Youth Home	24	6	18	4	52
Cook County Juvenile Detention Center	331	67	89	64	551
Franklin County Juvenile Detention	51	17	22	8	98
Kane County Detention Center	85	33	34	12	164
Knox County Mary Davis Detention	33	10	32	8	83
Lake County Detention Center	24	6	9	3	42
LaSalle County Detention Center	7		8	6	21
Madison County Detention Center	26	4	8	3	41
McLean County Juvenile Detention Center	21	3	12	5	41
Peoria County Detention Center	68	34	13	5	120
Sangamon County Detention Center	14	4	11	1	30
St. Clair County Detention Center	45	13	7	6	71
Vermilion Juvenile Detention Center	31	6	9	3	49
Will County Juvenile Detention Center	35	5	23	5	68
Winnebago County Detention Center	41	16	21	8	86
State of Illinois Total	848	230	323	142	1543



Illinois Authorizing County Detention Summary

This section of the report summaries detention admissions by Authorizing County. Authoring County represents the county which authorizes the youth to be admitted and held in a juvenile detention facility. Illinois has a total of 102 Authoring Counties. For the purposes of this report, only the 25 Authoring Counties with the highest number of admissions for calendar year 2021 are summarized within this report.

Authorizing County by Average Daily Population

The following table summarizes the top 25 Authorizing Counties by ADP and Admissions.

Top 25 Authorizing County Average Daily Population and Admissions							
Authorizing County	March 2021 ADP	April 2021 ADP	April 2020 ADP	March 2021 Admissions	April 2021 Admissions	April 2020 Admissions	
Cook County	187.4	172.8	167.8	147	130	100	
Peoria County	9.9	13.1	17.1	20	34	16	
Winnebago County	13.9	12.9	15.2	20	13	31	
DuPage County	9.2	11.2	11.4	15	13	2	
St. Clair County	11.8	7.5	22.9	16	12	20	
Kane County	12.0	14.5	15.1	13	18	4	
Champaign County	7.4	6.1	13.9	5	11	13	
Will County	10.5	13.0	20.9	13	21	11	
Rock Island County	6.8	8.0	9.0	12	9	8	
Lake County	11.2	9.6	11.8	7	12	14	

 Table 7

 Top 25 Authorizing County Average Daily Population and Admission

Madison County	18.5	20.5	16.3	10	7	7
Vermilion County	8.8	9.3	16.0	12	8	11
Sangamon County	6.2	5.1	9.7	8	7	14
LaSalle County	7.4	6.7	0.8	4	7	1
Jefferson County	2.7	3.0	1.1	9	4	1
Marion County	2.7	3.1	5.2	3	5	4
McLean County	5.3	4.3	2.9	5	2	4
Kankakee County	5.5	6.3	2.0	2	8	0
Kendall County	1.8	1.1	1.1	1	1	2
Knox County	1.6	0.8	3.2	1	1	1
Tazewell County		1.2	2.1	0	5	4
Franklin County	0.4	0.9	3.2	1	3	2
Out-of-State	0.1	1.2	0.2	1	3	1
McHenry County	2.3	2.7	0.0	2	2	1
Stephenson County	2.7	0.6	1.0	3	0	0

Authorizing County by Admissions by Age

This table provides a summary of the top 25 Authorizing Counties admissions by age for calendar year 2021.

Table 8

Top 25 Authorizing County Admissions by Age (January 1, 2021 through December 31, 2021)

Authorizing	Age	Total								
County	10	11	12	13	14	15	16	17	>17	Admissions
Cook County			2	15	48	87	143	230	27	552
Peoria County				7	18	23	22	27	2	99
Winnebago County			5	3	5	10	19	28	7	77
DuPage County				3	4	13	15	17	15	67
St. Clair County		1		1	4	11	24	21		62
Kane County				2	4	9	20	14	3	52
Champaign County				5	10	12	12	10	1	50
Will County				2	6	5	21	16		50
Rock Island County	1			3	8	10	6	15	1	44
Lake County				2	8	10	8	11	3	42
Madison County				2	2	13	8	13	3	41
Vermilion County				1	5	10	14	8		38
Sangamon County			2	1	1	6	8	11	1	30
LaSalle County				1	6	8	4	2		21
Jefferson County				3	1	3	7	4	2	20
Marion County				1	1	4	8	6		20
McLean County							9	5	3	17
Kankakee County					1	7	5	4		17
Kendall County						8	1	5		14
Knox County					5	1	4	3		13
Tazewell County					2	3	3	2	1	11
Franklin County					2	1	2	2	3	10
Out-of-State					2	4	3	1		10
McHenry County					1		2	7		10
Stephenson County					1	1	3	5		10

Authorizing County by Length of Stay

The table below provides an analysis of the LOS by Authorizing County for the calendar year 2021.

2021 through December 31, 2021)							
	<1-3	4-8	9-30	> 30			
Authorizing County	Days	Days	Days	Days	Total Admissions		
Cook County	332	67	89	64	552		
Peoria County	62	25	8	4	99		
Winnebago County	38	13	19	7	77		
DuPage County	37	18	8	4	67		
St. Clair County	42	9	7	4	62		
Kane County	23	7	18	4	52		
Champaign County	23	6	17	4	50		
Will County	26	2	20	2	50		
Rock Island County	17	4	18	5	44		
Lake County	24	6	9	3	42		
Madison County	26	4	8	3	41		
Vermilion County	29	3	5	1	38		
Sangamon County	14	4	11	1	30		
LaSalle County	7		8	6	21		
Jefferson County	10	2	7	1	20		
Marion County	11	3	4	2	20		
McLean County	9	1	5	2	17		
Kankakee County	8	3	3	3	17		
Kendall County	9	2	2	1	14		
Knox County	6	1	5	1	13		
Tazewell County	3	3	5		11		
Franklin County	7		3		10		
Out-of-State	4	5	1		10		
McHenry County	5	4	1		10		
Stephenson County	5	1	1	3	10		

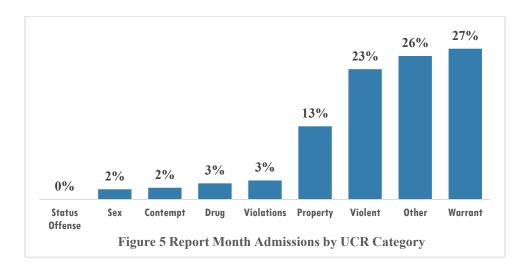
Table 9 Top 25 Authorizing County by Length of Stay Category, Days (January 1, 2021 through December 31, 2021)

Presenting Offense Summary

Uniform Crime Reporting Categories

The following provides a summary of presenting offense by uniform crime reporting category.

Table 10							
Report Month by Admissions by UCR Offense Category							
UCR Category	# Admissions	% Admissions					
Status Offense	0	0%					
Sex	7	2%					
Contempt	8	2%					
Drug	11	3%					
Violations	13	3%					
Property	50	13%					
Violent	89	23%					
Other	98	26%					
Warrant	103	27%					
Total	379	100%					



Other Category

This sub-section provides a closer review of the UCR Category of Other. The following table provides a summary of Other Category Presenting Offenses with greater than five admissions.

Table 11	
Report Month by Other Category Admissions >5	
Presenting Offense	Admissions
Warrant Delinquent	95
Unlawful Use of a Weapon	69
Domestic Battery	28
Aggravated Battery	22
Probation Violation	13
Unlawful Use or Possession of a Weapon by a Felon	11
Vehicular Hijacking	9
Motor Vehicle Theft	9
Residential Burglary Forcible Entry	9
Armed Robbery	8
Stolen Property Receiving, Possession	8
Aggravated Assault	8
Reckless Discharge of Firearm	7
Robbery	7
Possession of Controlled Substance	7
Contempt of Court Del.	6
Battery	6
Criminal Trespass to Vehicle	5

Violent Category

This sub-section provides a closer review of the UCR Category of Violent. The following table provides a summary of Violent Category Presenting Offenses with greater than four admissions.

Report Month by Violent Category Admissions > 5	Admissions
Presenting Offense	
Warrant Delinquent	95
Unlawful Use of a Weapon	69
Domestic Battery	28
Aggravated Battery	22
Probation Violation	13
Unlawful Use or Possession of a Weapon by a Felon	11
Vehicular Hijacking	9
Motor Vehicle Theft	9
Residential Burglary Forcible Entry	9
Armed Robbery	8
Stolen Property Receiving, Possession	8
Aggravated Assault	8
Reckless Discharge of Firearm	7
Robbery	7
Possession of Controlled Substance	7
Contempt of Court Del.	6
Battery	6
Criminal Trespass to Vehicle	5

Presenting Offense

This summary provides a summary of the top ten presenting offenses.

Presenting Offense	Admissions
Warrant Delinquent	95
Unlawful Use of a Weapon	69
Domestic Battery	28
Aggravated Battery	22
Probation Violation	13
Unlawful Use or Possession of a Weapon by a	
Felon	11
Motor Vehicle Theft	9
Vehicular Hijacking	9
Residential Burglary Forcible Entry	9
Aggravated Assault	8

Presenting Offense by Authorizing County

This summary provides a review of Authorizing County by Presenting Offense.

Table 14		
Report Month 2021 Ad	missions by Authorizing County by Presenting Offense	
Authorizing County	Presenting Offense	
Boone County	Total	3
	Aggravated Assault	1
	Warrant Delinquent	1
	Burglary	1
Bureau County	Total	2
	Probation Violation	1
	Domestic Battery	1
Carroll County	Total	1
	Residential Burglary Forcible Entry	1
Champaign County	Total	11
	Warrant Delinquent	4
	Motor Vehicle Theft	3
	Unlawful Use of a Weapon	1
	Aggravated Battery	1
	Aggravated Assault	1
	Domestic Battery	1
Christian County	Total	1
	Motor Vehicle Theft	1
Coles County	Total	4
	Warrant Delinquent	2
	Armed Robbery	1
	Delivery or Possession w/Intent to Deliver	1
Cook County	Total	130

	II. I	40
	Unlawful Use of a Weapon Warrant Delinquent	48 38
		9
	Vehicular Hijacking	
	Robbery Aggravated Vehicular Hijacking	5
	Armed Robbery	4
	Unlawful Use or Possession of a Weapon by a Felon	4
	Possession of Controlled Substance	3
	Murder First Degree	3
	Reckless Discharge of Firearm	2
	Aggravated Battery	2
	Stolen Property Receiving, Possession	1
	Burglary	1
	Aggravated Discharge of a Firearm	1
	Battery	1
	Criminal Sexual Assault	1
	Aggravated Robbery	1
	Delivery or Possession w/Intent to Deliver	1
	Domestic Battery	1
Crawford County	Total	1
·	Warrant Delinquent	1
DeKalb County	Total	2
J	Robbery	1
	Motor Vehicle Theft	1
DuPage County	Total	13
Dur uge county	Unlawful Use of a Weapon	2
	Battery	2
	Aggravated Battery	2
	Domestic Battery	2
	Robbery	1
	Aggravated Assault	1
	Criminal Trespass to Vehicle	1
	Possession of Controlled Substance	1
Efficiency Commenter	Reckless Discharge of Firearm	1
Effingham County		2
	Motor Vehicle Theft	2
Ford County	Total	1
	Unlawful Use of a Weapon	1
Franklin County	Total	3
	Aggravated Battery	3
Henderson County	Total	1
	Burglary	1
Henry County	Total	1
· ·	Resist, Obstruct, or Disarm a Peace Officer	1
Iroquois County	Total	1
	Out-of-State Warrant	1
Jefferson County	Total	4
ocherson County	Warrant Delinquent	1
	Domestic Battery	1
	Aggravated Battery	1
		1
Vana Carrata	Contempt of Court Del.	10
Kane County	Total	18
	Aggravated Battery	4
	Warrant Delinquent	4
	Possession of Controlled Substance	2

	Criminal Trespass to Vehicle	2
	Domestic Battery	2
	Child Pornography	1
	Unlawful Use of a Weapon	1
	Flee or Attempt to Elude Peace Officer	1
	Aggravated Discharge of a Firearm	1
Kankakee County	Total	8
Kankakee County	Warrant Delinquent	2
	Domestic Battery	2
	Aggravated Criminal Sexual Abuse	1
	Unlawful Use or Possession of a Weapon by a Felon	1
	Aggravated Battery	1
	Stolen Property Receiving, Possession	1
V J. II C		
Kendall County	Total	1
	Domestic Battery	1
Knox County	Total	1
	Probation Violation	1
Lake County	Total	12
	Stolen Property Receiving, Possession	6
	Domestic Battery	2
	Probation Violation	1
	Unlawful Use of a Weapon	1
	Aggravated Assault	1
	Out-of-State Warrant	1
LaSalle County	Total	7
	Contempt of Court Del.	3
	Warrant Delinquent	2
	Violation of HDET	1
	Unlawful Use of a Weapon	1
Livingston County	Total	1
g	Warrant Delinquent	1
Macon County	Total	4
Mucon County	Unlawful Use of a Weapon	2
	Warrant Delinquent	1
	Unlawful Use or Possession of a Weapon by a Felon	1
Macoupin County	Total	
	Warrant Delinquent	3
	Motor Vehicle Theft	1
Mallana Carrata		1
Madison County	Total	7
	Domestic Battery	3
	Warrant Delinquent	3
	Mob Action	1
Marion County	Total	5
	Residential Burglary Forcible Entry	4
	Bomb Threat	1
Mason County	Total	1
	Aggravated Assault	1
Massac County	Total	1
•	Vehicular Invasion	1
McHenry County	Total	2
J J	Unlawful Use of a Weapon	1
	Disorderly Conduct	1
		2
McLean County	10131	
McLean County	Total Probation Violation	
McLean County	Probation Violation Domestic Battery	1

Mercer County	Total	3
v	Arson	2
	Warrant Delinquent	1
Monroe County	Total	1
	Probation Violation	1
	Out-of-State	3
	Aggravated Battery	1
	Criminal Sexual Assault	1
	Arson	1
Peoria County	Total	34
·	Warrant Delinquent	12
	Unlawful Use of a Weapon	3
	Aggravated Battery	3
	Probation Violation	3
	Criminal Trespass to Vehicle	2
	Unlawful Use or Possession of a Weapon by a Felon	1
	Theft from Motor Vehicle	1
	Warrant DOC	1
	Resist, Obstruct, or Disarm a Peace Officer	1
	Motor Vehicle Theft	1
	Aggravated Criminal Sexual Abuse	1
	Aggravated Assault	1
	Battery	1
	Reckless Discharge of Firearm	1
	Burglary	1
	Residential Burglary Forcible Entry	1
Perry County	Total	1
	Possession of Methamphetamine	1
Richland County	Total	1
	Warrant Delinquent	1
Rock Island County	Total	9
	Warrant Delinquent	6
	Unlawful Use or Possession of a Weapon by a Felon	1
	Aggravated Assault	1
	Residential Burglary Forcible Entry	1
Saline County	Total	1
·	Warrant Delinquent	1
Sangamon County	Total	7
0 1	Armed Robbery	1
		1
	Warrant Delinguent	1
	Warrant Delinquent Residential Burglary Forcible Entry	1
	Warrant Delinquent Residential Burglary Forcible Entry Armed Violence	1 1 1
	Residential Burglary Forcible Entry	1 1 1 1
	Residential Burglary Forcible Entry Armed Violence Warrant DOC	1 1 1 1 1
	Residential Burglary Forcible Entry Armed Violence	1 1 1 1 1 1
Shelby County	Residential Burglary Forcible Entry Armed Violence Warrant DOC Domestic Battery	1 1 1 1 1 1 1 1
Shelby County	Residential Burglary Forcible EntryArmed ViolenceWarrant DOCDomestic BatteryManufacture & Delivery of Controlled SubstanceTotal	1 1
	Residential Burglary Forcible Entry Armed Violence Warrant DOC Domestic Battery Manufacture & Delivery of Controlled Substance Total Domestic Battery	1 1 1
Shelby County St. Clair County	Residential Burglary Forcible Entry Armed Violence Warrant DOC Domestic Battery Manufacture & Delivery of Controlled Substance Total Domestic Battery Total	1 1 1 12
	Residential Burglary Forcible Entry Armed Violence Warrant DOC Domestic Battery Manufacture & Delivery of Controlled Substance Total Domestic Battery Domestic Battery Domestic Battery Domestic Battery	1 1 12 4
	Residential Burglary Forcible Entry Armed Violence Warrant DOC Domestic Battery Manufacture & Delivery of Controlled Substance Total Domestic Battery Total Domestic Battery Probation Violation	1 1 1 12 4 3
	Residential Burglary Forcible Entry Armed Violence Warrant DOC Domestic Battery Manufacture & Delivery of Controlled Substance Total Domestic Battery Total Domestic Battery Probation Violation Aggravated Criminal Sexual Abuse	1 1 12 4 3 2
	Residential Burglary Forcible Entry Armed Violence Warrant DOC Domestic Battery Manufacture & Delivery of Controlled Substance Total Domestic Battery Total Domestic Battery Probation Violation Aggravated Criminal Sexual Abuse Aggravated Battery	1 1 12 4 3 2 1
	Residential Burglary Forcible Entry Armed Violence Warrant DOC Domestic Battery Manufacture & Delivery of Controlled Substance Total Domestic Battery Total Domestic Battery Probation Violation Aggravated Criminal Sexual Abuse	1 1 12 4 3 2

	Warrant Delinquent	2
	Unlawful Use or Possession of a Weapon by a Felon	1
	Battery	1
	Residential Burglary Forcible Entry	1
Union County	Total	1
,	Murder First Degree	1
Vermilion County	Total	8
·	Unlawful Use or Possession of a Weapon by a Felon	2
	Warrant Delinquent	2
	Unlawful Use of a Weapon	2
	Aggravated Battery	1
	Probation Violation	1
Wabash County	Total	1
·	Battery	1
Will County	Total	21
v	Unlawful Use of a Weapon	5
	Warrant Other (Name It)	3
	Reckless Discharge of Firearm	3
	Domestic Battery	3
	Contempt of Court Other (Name It)	2
	Contempt of Court Del.	2
	Aggravated Assault	1
	Armed Robbery	1
	Warrant Delinquent	1
Williamson County	Total	1
	Obstructing Justice	1
Winnebago County	Total	13
· ·	Warrant Delinquent	5
	Domestic Battery	2
	Probation Violation	1
	Armed Robbery	1
	Resist, Obstruct, or Disarm a Peace Officer	1
	Aggravated Battery	1
	Criminal Trespass to Real Property	1
	Possession of Controlled Substance	1
Woodford County	Total	2
·	Warrant Delinquent	1
	Aggravated Battery	1
	Grand Total	379